Read the entire instruction manual before you start installation and assembly.

**CAUTION:** Use with products heavier than the rated weights indicated may result in instability causing possible injury.

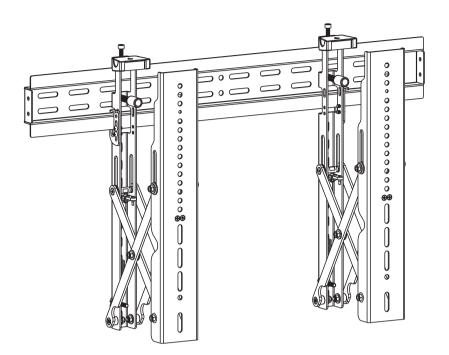
- Mounts must be attached as specified in assembly instructions. Improper installation may result in damage or serious personal injury.
- Safety gear and proper tools must be used. This product should only be installed by professionals.
- This product is designed to be installed only on solid concrete walls or brick walls. Make sure that the supporting surface will safely support the combined weight of the equipment and all attached hardware and components.
- Use the mounting screws provided and DO NOT OVER TIGHTEN mounting screws
- This product contains small items that could be a choking hazard if swallowed Keep these items away from children,
- This product is intended for indoor use only Using this product outdoors could lead to product failure and personal injury

**MAINTENANCE:** Check that the bracket is secure and safe to use at regular intervals (at least every three months)

## **INSTALLATION MANUAL**

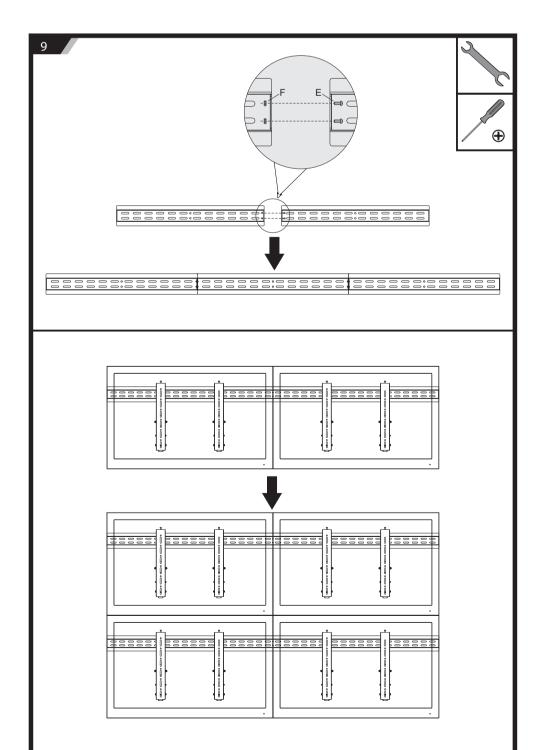
LOGIC

VIDEO WALL BRACKET

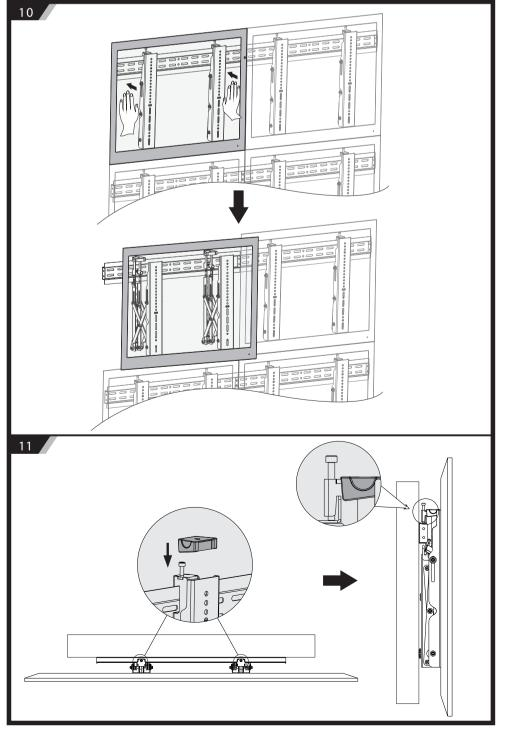


Model	Max.Load	Display Sizes	VESA
LG-VW70-IN	99 lbs (45Kg)	37" to 70"	200x200, 400x400,600x400

## www.logicav.in

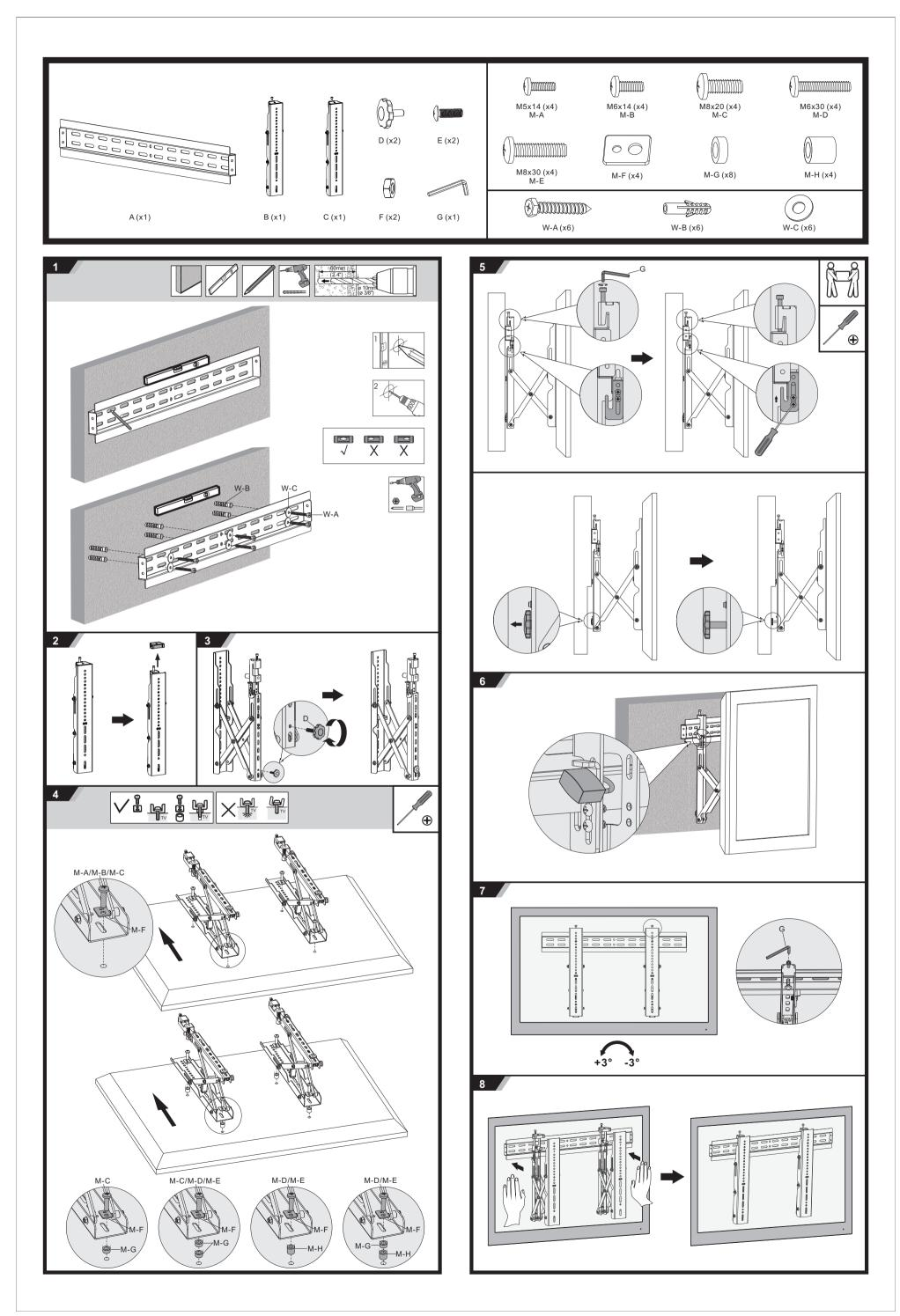


www.logicav.in



www.logicav.in

www.logicav.in



www.logicav.in